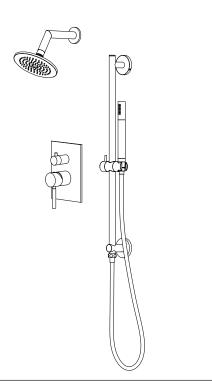


100.3400 | Two Output Shower W/ Rain Head & Hand Held



COMPONENTS

HS1030 - 7" Shower Arm
HSB.6R - 6" Shower Head
UF.2100T - Shower Trim
PBV.1005A - Shower Valve
HS1004H - Hand Held
100.601023A - Slide Bar w/ Elbow
SP.150EM - 1.5m Hose

SHOWER VALVE:

- Pressure balance shower valve
- Valve includes service stops
- · Lift bottom handle to control volume
- Turn left for hot, right for cold.
- Top handle controls water diversion
- 1/2" NPT

SHOWER HEAD:

- · Solid brass construction
- 1.8 GPM flow rate

STANDARDS:

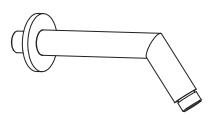
• ASME A112.18.1 / CSA B125.1

See individual component specification sheets on following pages for further details.





HS1030 | Round Shower Arm



SPECIFICATIONS:

- Solid Brass Shower Arm
- · With Brass Flange

FAST SHIP FINISHES:

· Chrome - HS1030 CP / Brushed Nickel - HS1030BN

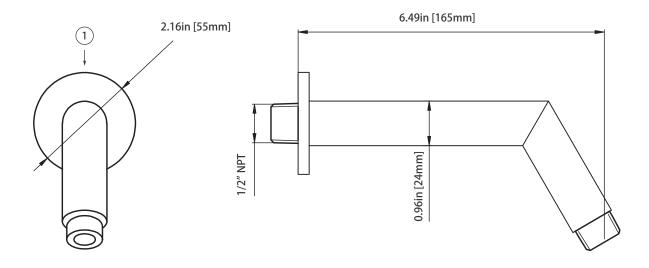
Legislation Compliance



ZeroDrip Technology



Technical Diagram

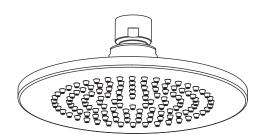


Part Number Guide:

1 Flange - HS1030-1253CP - Chrome HS1030-1253BN - Brushed Nickel



HSB.6R | 6" Brass Shower Head



SPECIFICATIONS:

- Solid Brass Shower Head
- Scrub rubber nozzles to easily clean water sediment
- 1.8 GPM Flow Rate
- 123 Nozzles
- Use with HS1030 Shower Arm

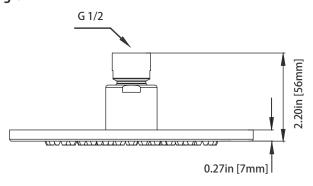
Legislation Compliance



ZeroDrip Technology

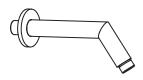


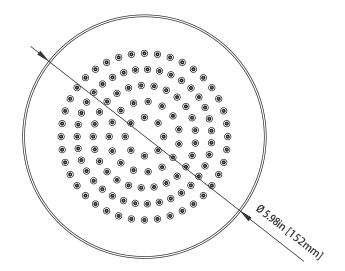
Technical Diagram



MATCHING SHOWER ARMS:



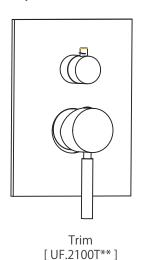






UF.2100T | Tub / Shower Trim





SPECIFICATIONS:

- Solid Brass Construction
- Lift Handle to control volume. Turn left for hot, right for cold.
- Small knob controls 2-way water diversion

FAST SHIP FINISHES:

• Chrome - UF.2100CP / Brushed Nickel - UF.2100BN

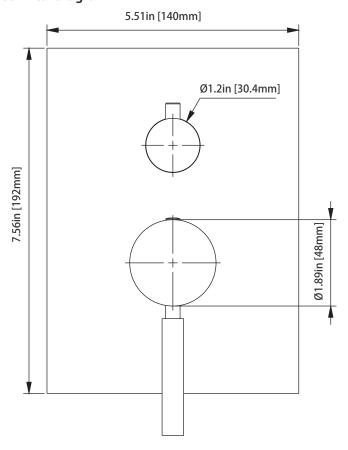
** Denotes Finish (CP, BN, etc.)

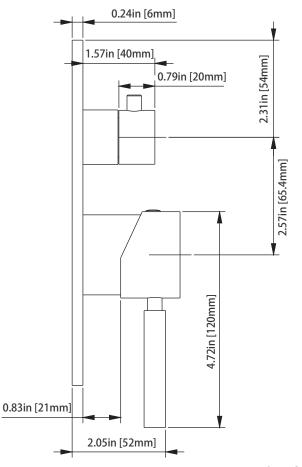
Legislation Compliance



ZeroDrip Technology







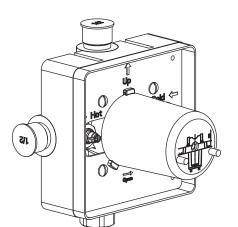


Universal Fixtures

PBV1005AS | Single Control Pressure Balance Valve

Page 1of 2





SPECIFICATIONS:

- Lift Handle to control volume. Turn left for hot, right for co ld.
- Pressure Balance Valve Flow Rate 5.5 GPM @ 60 PSI

FAST SHIP FINISHES:

· Chrome - PBV1005ASCP / Brushed Nickel - PBV1005ASBN

STANDARDS:

• ASME A112.18.1 / CSA B125.1

WARRANTY:

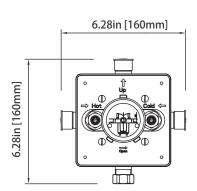
• Limited lifetime warranty to the original consumer purchaser a gainst «nish and workmanship

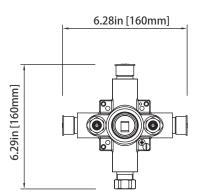
Legislation Compliance

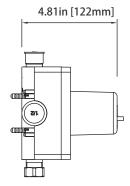


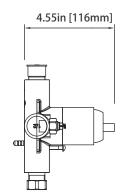


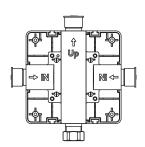


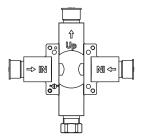










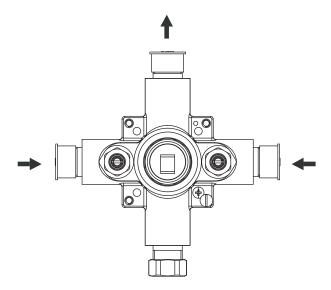




PBV1005AS | Single Control Pressure Balance Valve Page 2 of 2





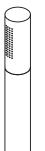


Extension Kits

(a) Temperature Handle Extension - PBV.E185CP - Chrome PBV.E185BN - Brushed Nickel



HS1004H | Solid Brass Hand Shower



SPECIFICATIONS:

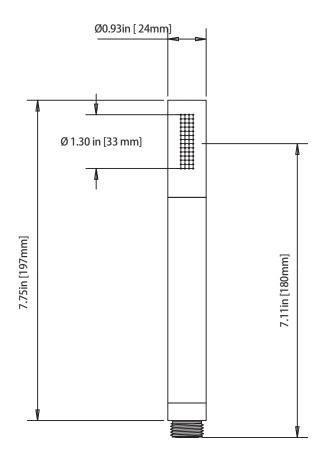
- Solid Brass Construction
- 1.8 GPM Flow Rate
- · With back flow prevention check valve

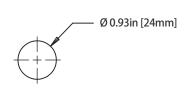
Legislation Compliance



ZeroDrip Technology









100.601023A | Slide Bar With Integrated Wall Elbow

SPECIFICATIONS:

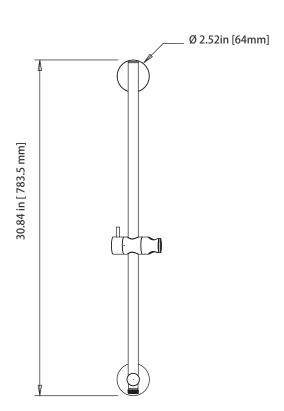
- Solid Brass Construction
- Easy front of wall installation
- Integrated wall elbow
- 1/2" female connection with adjustable slide on installation
- Includes check valve with back-flow prevention

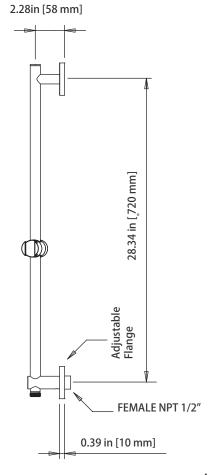
Legislation Compliance



ZeroDrip Technology









Universal Fixtures

SP.150EM | Easy Maneuver Hose



SPECIFICATIONS:

- Stainless steel construction
- G-1/2" connection
- 1.5m length

Legislation Compliance



ZeroDrip Technology



