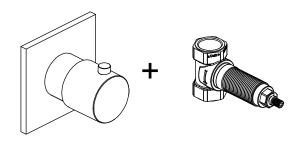


100.4511 | 3/4" Volume Control



Trim [100.4511T**]

Valve [TVH.4511]

SPECIFICATIONS:

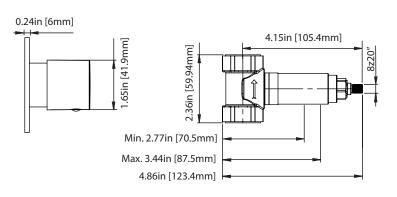
- Turn Handle to turn on/off water flow.
- Includes valve (TVH.4511)
- · Valve Flow Rate 13.0 GPM @ 60 PSI
- Extension Available TVH.E137**

STANDARDS:

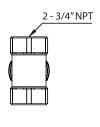
ASME A112.18.1 / CSA B125.1

Technical Diagram

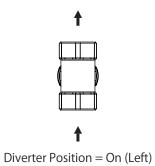
3.14in [79.75mm]



See Spec Sheet For TVH.4511 For Detailed Information On Valve.



Water Flow Diagram





Diverter Position = Off (Top)