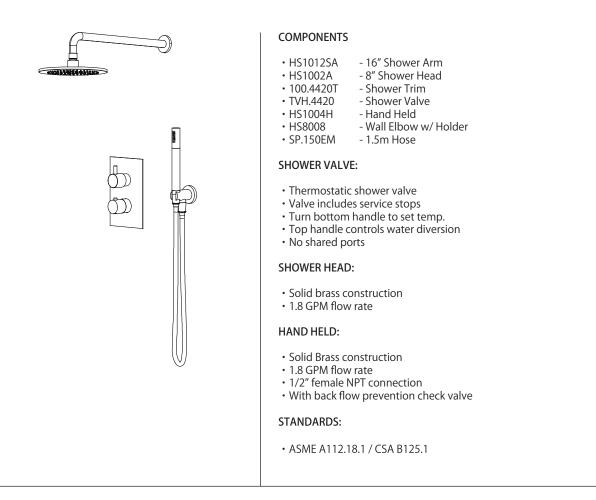




100.7050 | Two Output Shower W/ Rain Head & Hand Held



See individual component specification sheets on following pages for further details.

Legislation Compliance









HS1012SA | Round Shower Arm - 400mm - 16"



SPECIFICATIONS:

- Solid Brass Shower Arm
- With Sliding Flange

FAST SHIP FINISHES :

Chrome - HS1012SACP / Brushed Nickel - HS1012SABN

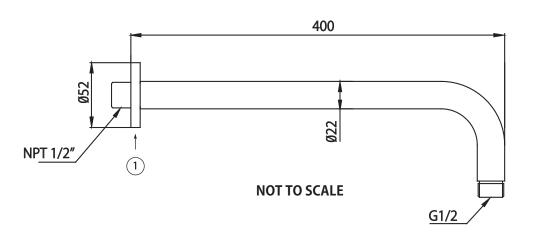
Legislation Compliance





ZeroDrip Technology

Technical Diagram



Part Number Guide:

1 Flange - HS1002SA-1253CP - Chrome HS1002SA-1253BN - Brushed Nickel



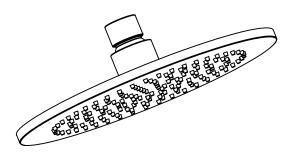


Universal Fixtures[™]

HS1002A | 8" Brass Shower Head

SPECIFICATIONS:

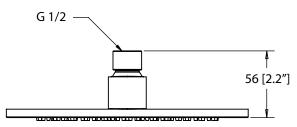
- Solid Brass Shower Head
- · Scrub rubber nozzles to easily clean water sediment
- 1.8 GPM Flow Rate



Legislation Compliance



Technical Diagram

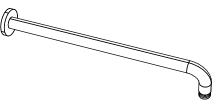


ZeroDrip Technology

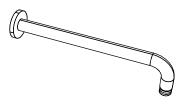


MATCHING SHOWER ARMS:

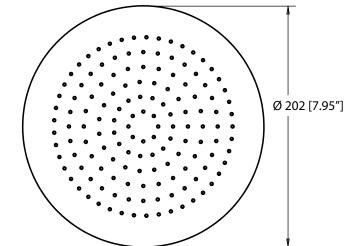
1) HS1012SA (16" Wall Mount Shower Arm)



2) HS1002SA (12" Wall Mount Shower Arm)



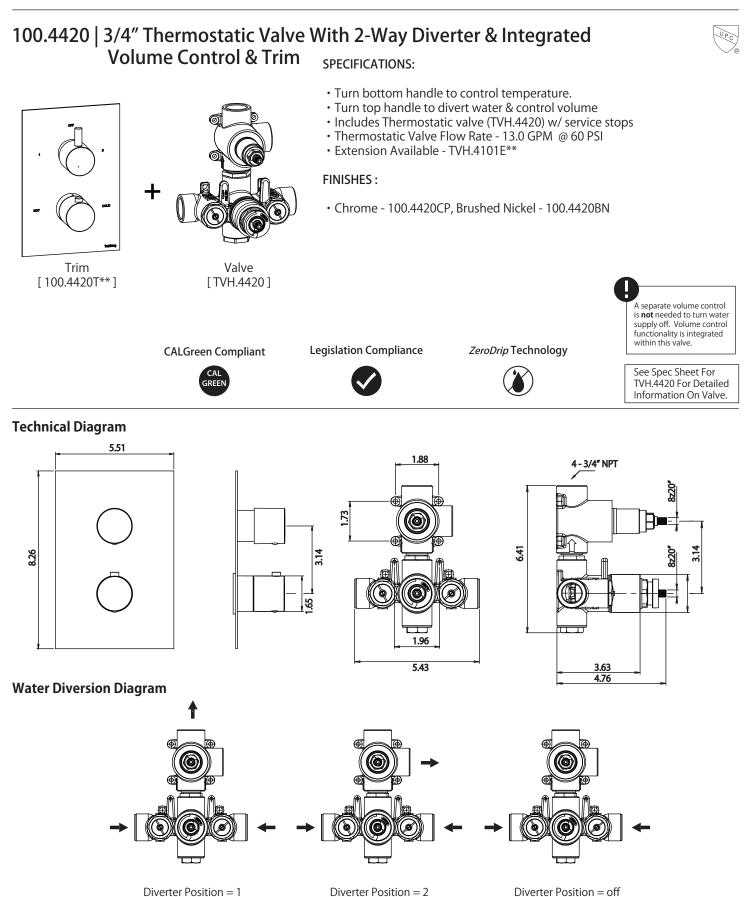
3) 100.12CSA (10" Ceiling Mount Shower Arm)



Critical Dimensions in mm [Inches]







Critical Dimensions in Inches -Ver 2.53

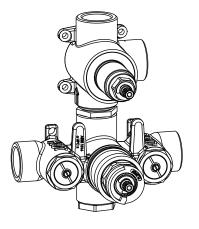
www.isenbergfaucets.com





Universal Fixtures[™]

TVH.4420 | 3/4" Thermostatic Valve With 2-Way Diverter & Integrated Volume Control Page 1 of 2



SPECIFICATIONS:

- Turn bottom knob to control temperature.
- Turn top knob to control water flow.
- Thermostatic Valve Flow Rate 13.0 GPM @ 60 PSI

STANDARDS:

• ASME A112.18.1 / CSA B125.1



UPC

CALGreen Compliant



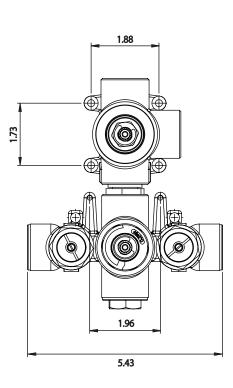
Legislation Compliance

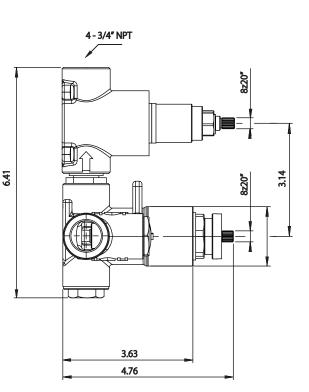


ZeroDrip Technology



Technical Diagram











UPC

TVH.4420F | 3/4" Thermostatic Valve With 2-Way Diverter & Integrated Volume Control Page 2 of 2



Diverter Cartridge # - 15109 (Included)

Total 3 Positions as defined below, with **only** 1 port active at one time.

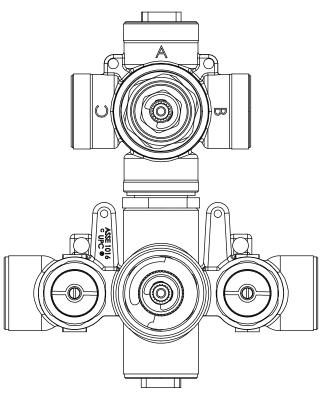
- Position 0 Off No Water Flow
- Position 1 Output B Activated
- Position 2 Output C Activated

TWO OUPTUT - SHARED PORT OPERATION

Diverter Cartridge # - 15103 (Not Included)

Total 4 Positions as defined below, with 2 ports active at one time.

- Position 0 Off No Water Flow
- Position 1 Output B Activated
- Position 2 Output B+C Activated
- Position 3 Output C Activated

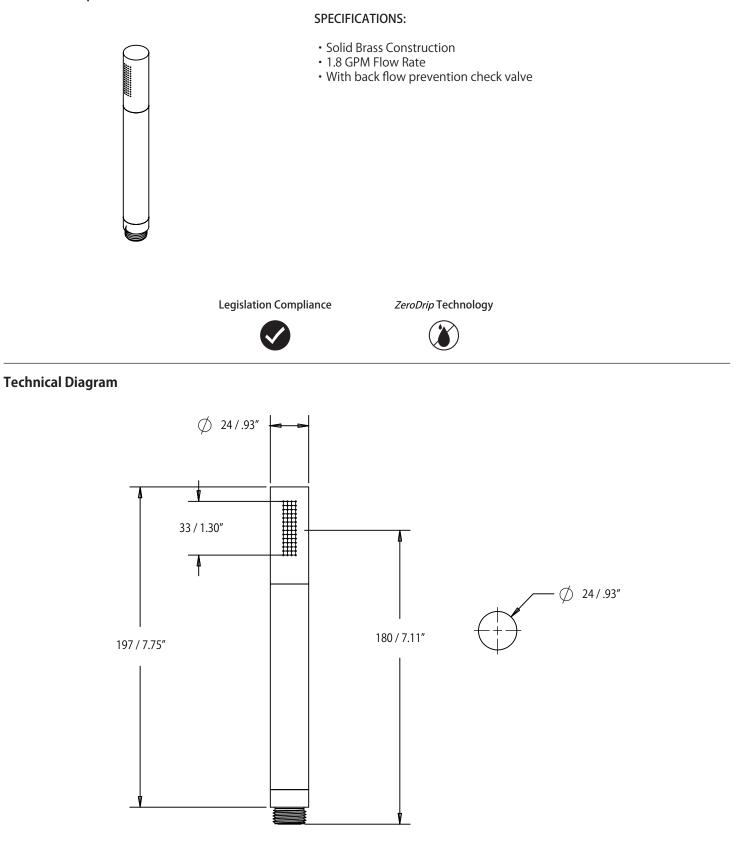








HS1004H | Solid Brass Hand Shower



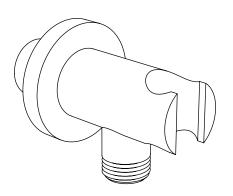
www.isenbergfaucets.com







HS8008 | Wall Elbow With Holder Combo



SPECIFICATIONS:

- Solid Brass construction
- Includes check valve with back flow prevention.

FAST SHIP FINISHES :

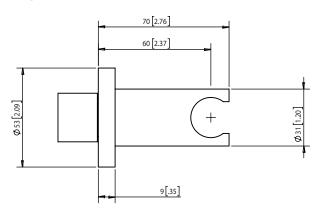
Chrome - HS8008CP / Brushed Nickel - HS8008BN

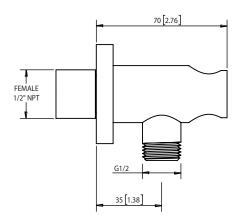
Legislation Compliance

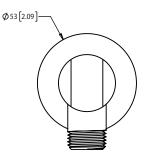




Technical Diagram













SP.150EM | Easy Maneuver Hose

SPECIFICATIONS:

- Stainless steel construction
- G-1/2" connection
- 1.5m length

Legislation Compliance





ZeroDrip Technology

Technical Diagram

