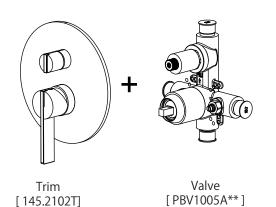


145.2102 | Tub / Shower Trim Set With Pressure Balance Valve & 2-Way Diverter with Integrated Volume Control





SPECIFICATIONS:

- Includes Pressure balance valve (PBV1005A**) w/ service stops
- Lift Handle to control volume. Turn left for hot, right for cold.
- Small knob controls 2-way water diversion
- Pressure Balance Valve Flow Rate 5.5 GPM @ 60 PSI
- Extension Available PBV.2100E**

** Denotes Finish (CP, BN, etc.)



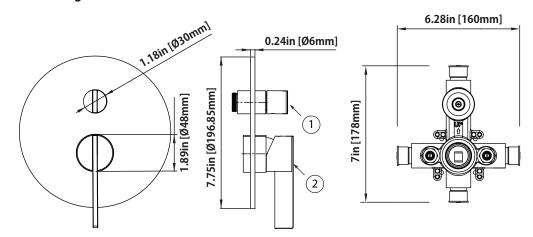


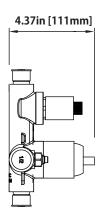
ZeroDrip Technology



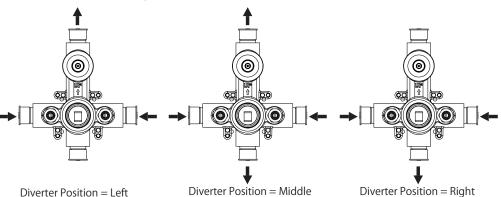
See Spec Sheet For PBV1005A For Detailed Information On Valve.

Technical Diagram





Water Diversion Diagram

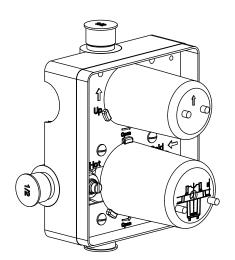




Universal Fixtures ™

PBV1005A | Pressure Balance Valve With Integrated 2-Way Diverter Page 1 of 2





SPECIFICATIONS:

- Lift Handle to control volume. Turn left for hot, right for cold.
- Knob controls 2-way water diversion shared output.
- Pressure Balance Valve Flow Rate 5.5 GPM @ 60 PSI

FAST SHIP FINISHES:

• Chrome - PBV1005ACP / Brushed Nickel - PBV1005ABN /

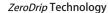
STANDARDS:

• ASME A112.18.1 / CSA B125.1

WARRANTY:

• Limited lifetime warranty to the original consumer purchaser against finish and workmanship

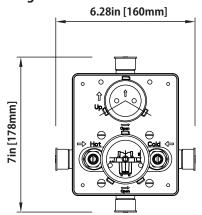
Legislation Compliance

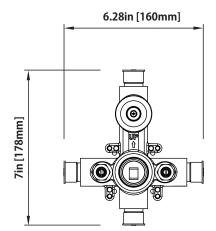


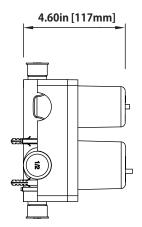


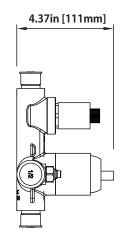


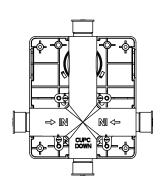
Technical Diagram

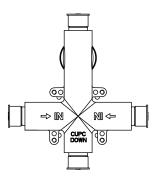














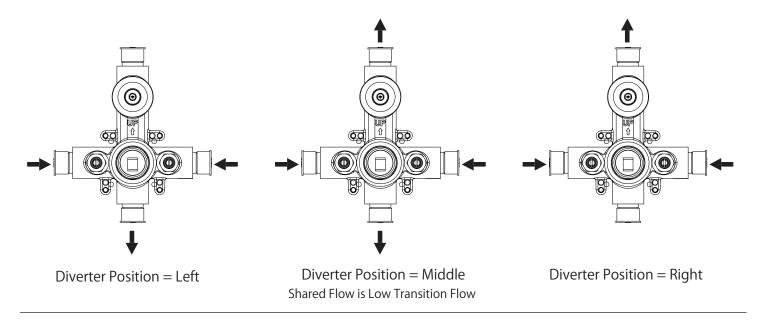


Universal Fixtures ™

PBV1005A | Pressure Balance Valve With Integrated 2-Way Diverter Page 2 of 2



Water Diversion Diagram



Explosion Diagram