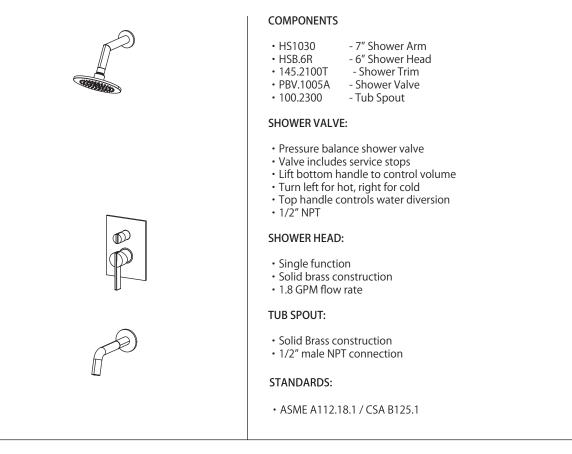




145.3200 | Two Output Shower W/ Shower Head & Tub Spout



See individual component specification sheets on following pages for further details.

Legislation Compliance









HS1030 | Round Shower Arm

SPECIFICATIONS:

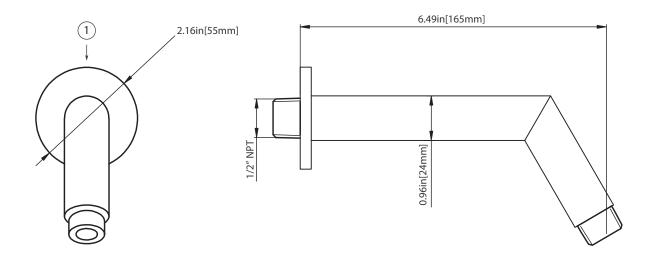
- Solid Brass Shower Arm
- With Brass Flange

Legislation Compliance





Technical Diagram



Part Number Guide:

1 Flange - HS1030-1253CP - Chrome HS1030-1253BN - Brushed Nickel

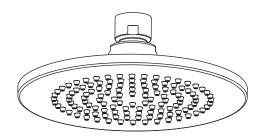






Universal Fixtures[™]

HSB.6R | 6" Brass Shower Head



SPECIFICATIONS:

- Solid Brass Shower Head
- Scrub rubber nozzles to easily clean water sediment
- 1.8 GPM Flow Rate
- 123 Nozzles
- Use with HS1030 Shower Arm

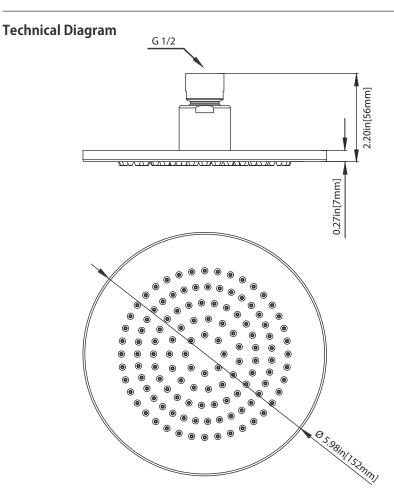
Legislation Compliance





MATCHING SHOWER ARMS:

1) HS1030



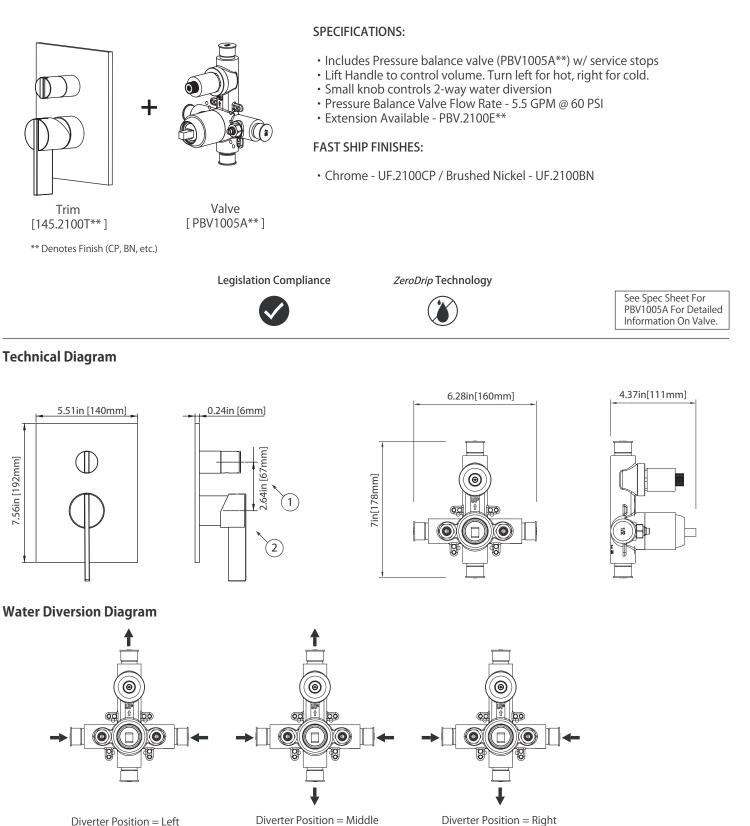
Critical Dimensions in Inches [mm]





UPC

145.2100 | Tub / Shower Trim Set With Pressure Balance Valve & 2-Way Diverter with Integrated Volume Control



Diverter Position = Left Critical Dimensions in Inches [mm]

www.isenbergfaucets.com

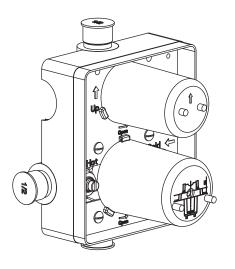






UPC

PBV1005A | Pressure Balance Valve With Integrated 2-Way Diverter Page 1 of 2



SPECIFICATIONS:

- Lift Handle to control volume. Turn left for hot, right for cold.
- Knob controls 2-way water diversion shared output.
- Pressure Balance Valve Flow Rate 5.5 GPM @ 60 PSI

FAST SHIP FINISHES :

Chrome - PBV1005ACP / Brushed Nickel - PBV1005ABN /

STANDARDS:

• ASME A112.18.1 / CSA B125.1

WARRANTY:

• Limited lifetime warranty to the original consumer purchaser against finish and workmanship

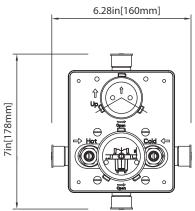
Legislation Compliance

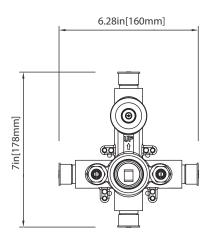


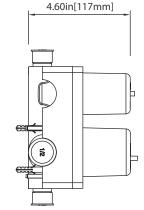


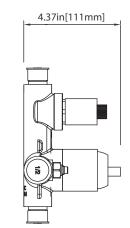
ZeroDrip Technology

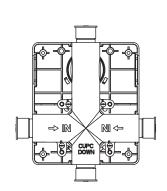
Technical Diagram

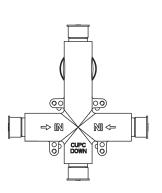












www.isenbergfaucets.com



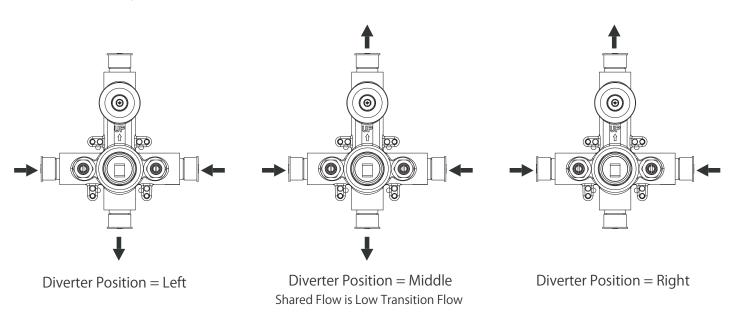




UPC

PBV1005A | Pressure Balance Valve With Integrated 2-Way Diverter Page 2 of 2

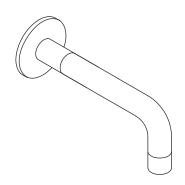
Water Diversion Diagram







100.2300 | Tub Spout



SPECIFICATIONS:

- Solid Brass Construction
- 1/2" NPT Connection
- Flow Rate: 5.0 GPM @ 60 PSI

FINISHES :

Chrome - 100.2300CP, Brushed Nickel - 100.2300BN

STANDARDS:

• ASME A112.18.1 / CSA B125.1

Legislation Compliance







Technical Diagram

