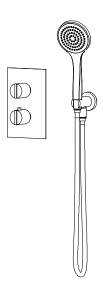


145.7050 | Two Output Shower W/ Rain Head & Hand Held





COMPONENTS

HS1012SA
HS1002A
145.4000T
TVH.4420F
HS8008
SP.150EM
HS5100
16" Shower Arm
Shower Head
Shower Trim
Shower Valve
Elbow w/ Holder
1.5m Hose
Hand Held

SHOWER VALVE:

- Thermostatic shower valve
- Valve includes service stops
- Turn bottom handle to set temp.
- Top handle controls water diversion
- Includes 15109 non-shared cartridge

SHOWER HEAD:

- Solid brass construction
- 1.8 GPM flow rate

HAND HELD:

- ABS construction
- 1.8 GPM flow rate
- With back flow prevention check valve

STANDARDS:

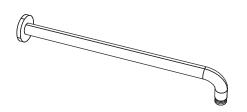
• ASME A112.18.1 / CSA B125.1

See individual component specification sheets on following pages for further details.





HS1012SA | Round Shower Arm - 400mm - 16"



SPECIFICATIONS:

- Solid Brass Shower Arm
- With Sliding Flange

FAST SHIP FINISHES:

• Chrome - HS1012SACP / Brushed Nickel - HS1012SABN

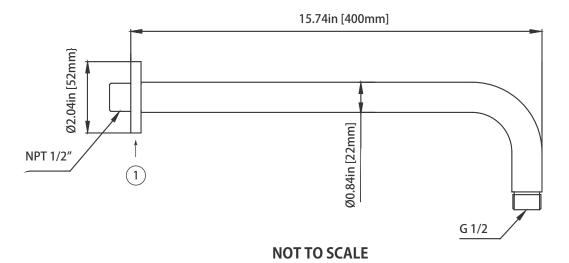
Legislation Compliance



ZeroDrip Technology



Technical Diagram




Part Number Guide:

1 Flange - HS1002SA-1253CP - Chrome HS1002SA-1253BN - Brushed Nickel

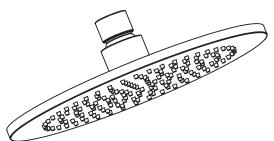


HS1002A | 8" Brass Shower Head



- · Solid Brass Shower Head
- Scrub rubber nozzles to easily clean water sediment
- 1.8 GPM Flow Rate

SPECIFICATIONS:



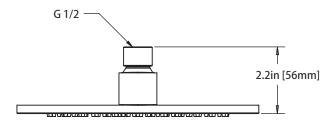
Legislation Compliance

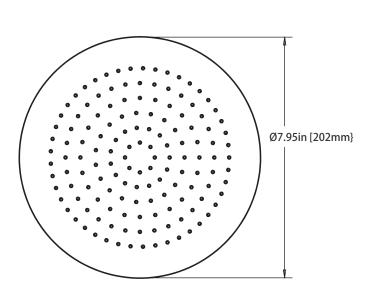


ZeroDrip Technology



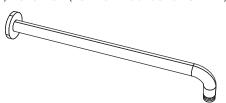
Technical Diagram



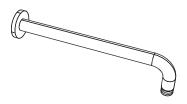


MATCHING SHOWER ARMS:

1) HS1012SA (16" Wall Mount Shower Arm)



2) HS1002SA (12" Wall Mount Shower Arm)

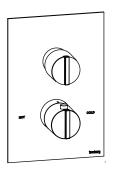


3) 100.12CSA (10" Ceiling Mount Shower Arm)





145.4000T | Thermostatic Shower Trim



SPECIFICATIONS:

- Solid Brass construction
- · Valve not included trim only
- Turn bottom handle to control temperature.
- Turn top handle to divert water & control volume

CALGreen Compliant

Belgian Mirror Finish

Legislation Compliance

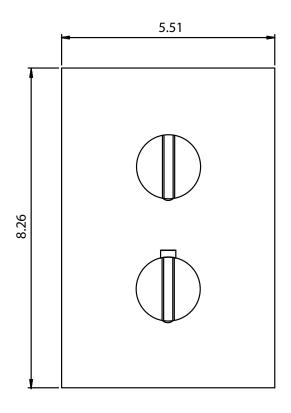
ZeroDrip Technology

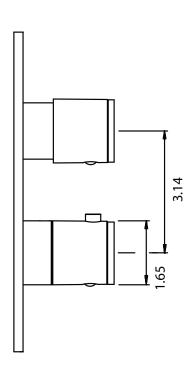










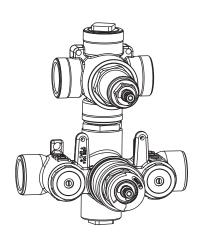




Universal Fixtures

TVH.4420F | 3/4" Thermostatic Valve With 2-Way Diverter & Integrated Volume Control Page 1 of 2





SPECIFICATIONS:

- Turn bottom knob to control temperature.
- Turn top knob to control water flow.
- Thermostatic Valve Flow Rate 8.0 GPM @ 60 PSI
- Extension Available TVH.4101E**

STANDARDS:

ASME A112.18.1 / CSA B125.1



A separate volume control is **not** needed to turn water supply off. Volume control functionality is integrated within this valve.

CALGreen Compliant

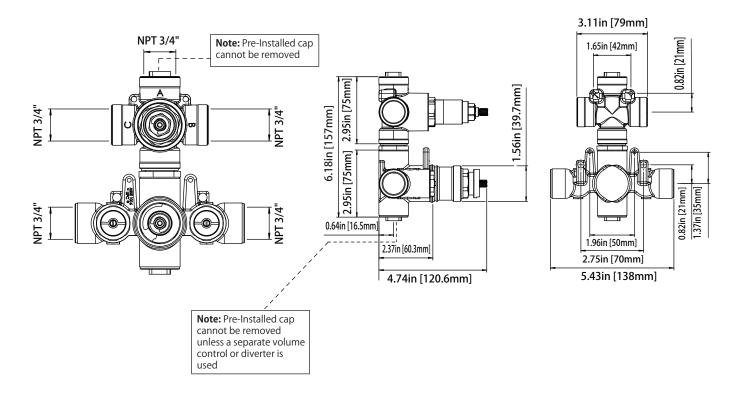


Legislation Compliance



ZeroDrip Technology







TVH.4420F | 3/4" Thermostatic Valve With 2-Way Diverter & Integrated Volume Control Page 2 of 2



TWO OUPTUT - CAL-GREEN - NO SHARED PORT OPERATION

Diverter Cartridge # - 15109 (Included)

Total 3 Positions as defined below, with **only** 1 port active at one time.

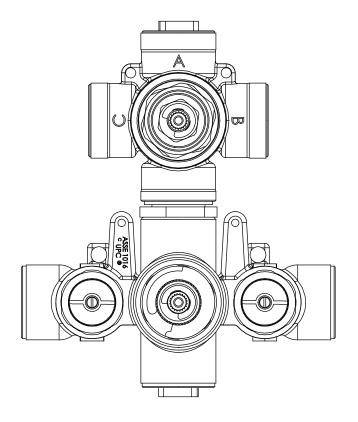
- Position 0 Off No Water Flow
- Position 1 Output B Activated
- Position 2 Output C Activated

TWO OUPTUT - SHARED PORT OPERATION

Diverter Cartridge # - 15103 (Not Included)

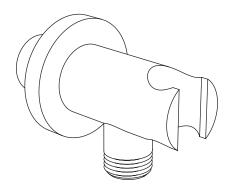
Total 4 Positions as defined below, with 2 ports active at one time.

- Position 0 Off No Water Flow
- Position 1 Output B Activated
- Position 2 Output B+C Activated
- Position 3 Output C Activated





HS8008 | Wall Elbow With Holder Combo



SPECIFICATIONS:

- Solid Brass construction
- Includes check valve with back flow prevention.

FAST SHIP FINISHES:

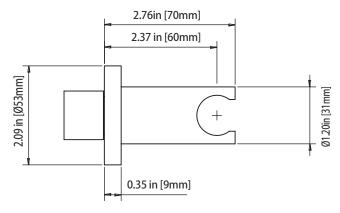
• Chrome - HS8008CP / Brushed Nickel - HS8008BN

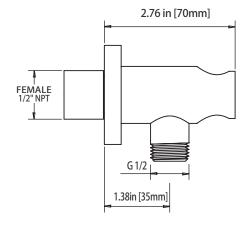
Legislation Compliance

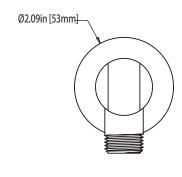


ZeroDrip Technology











SP.150EM | Easy Maneuver Hose



SPECIFICATIONS:

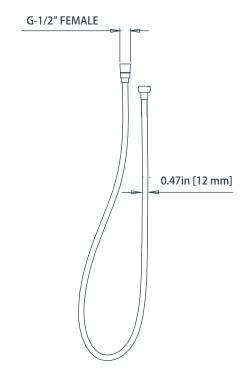
- Stainless steel construction
- G-1/2" connection
- 1.5m length

Legislation Compliance

ZeroDrip Technology









HS5100 | 100mm Single Function Hand-Shower





- ABS Construction
- Scrub nozzles to easily clean water sediment
- 1.8 GPM Flow Rate
- Includes backflow prevention check valve

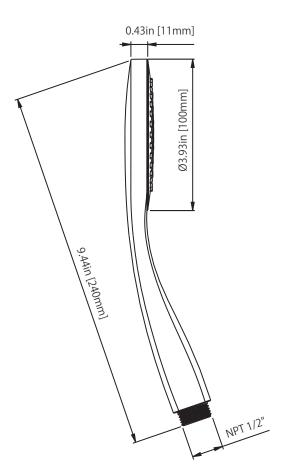
Legislation Compliance



ZeroDrip Technology



Technical Diagram



SEE ALSO:

1) HS5130 (130mm)

