

230.4511 | 3/4" Volume Control

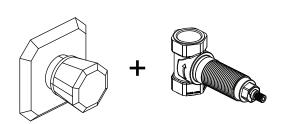


SPECIFICATIONS:

- Turn Handle to turn on/off water flow.
- Includes valve (TVH.4511)
- · Valve Flow Rate 13.0 GPM @ 60 PSI
- Extension Available TVH.E137**

STANDARDS:

ASME A112.18.1 / CSA B125.1



Trim [230.4511T**]

Valve [TVH.4511]

Belgian Mirror Finish



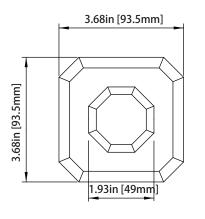
Legislation Compliance

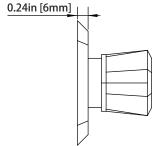


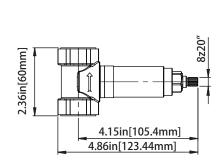
ZeroDrip Technology



Technical Diagram



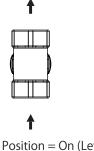




See Spec Sheet For TVH.4511 For Detailed Information On Valve.

2 - 3/4" NPT

Water Flow Diagram



Diverter Position = On (Left)



Diverter Position = Off (Top)