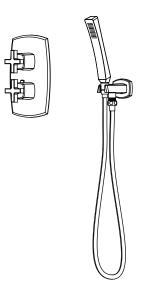


# 240.7050 | Two Output Shower W/ Rain Head & Hand Held





#### **COMPONENTS**

RHW.7C
 240.4000T
 TVH.4420F
 HS1026H
 - 7" Head w/ 8" Arm
 Shower Trim
 Shower Valve
 Hand Held

• 240.8006 - Wall Elbow w/ Holder

• SP.150EM - 1.5m Hose

#### **SHOWER VALVE:**

- Thermostatic shower valve
- Valve includes service stops
- Turn bottom handle to set temp.
- Top handle controls water diversion
- Includes 15109 non-shared cartridge

#### SHOWER HEAD:

- Solid brass construction
- 1.8 GPM flow rate

#### HAND HELD:

- Solid Brass construction
- 1.8 GPM flow rate
- 1/2" female NPT connection
- With back flow prevention check valve

#### STANDARDS:

• ASME A112.18.1 / CSA B125.1

See individual component specification sheets on following pages for further details.

**Legislation Compliance** 





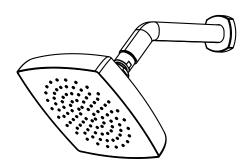
# RHW.7C | 7" Brass Shower Head With 8" Wall Mount Shower Arm



- Solid Brass construction
- With Swivel action
- · Shower arm has sliding flange



• ASME A112.18.1 / CSA B125.1




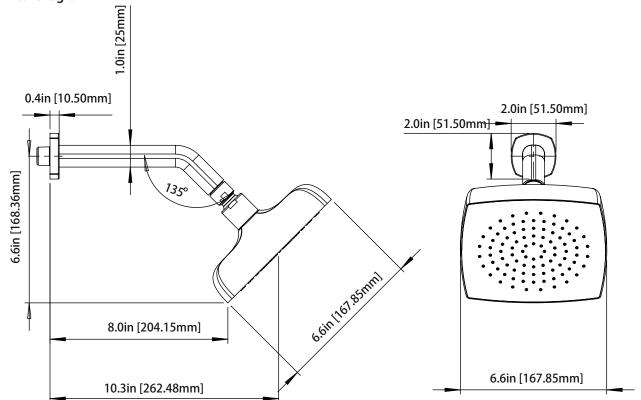
**Legislation Compliance** 



ZeroDrip Technology

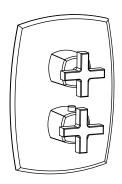








# 240.4000T | Thermostatic Shower Trim



## **SPECIFICATIONS:**

- Solid Brass Construction
- Valve not included Trim only
- Turn bottom handle to control temperature.
- Turn top handle to control volume.

Belgian Mirror Finish

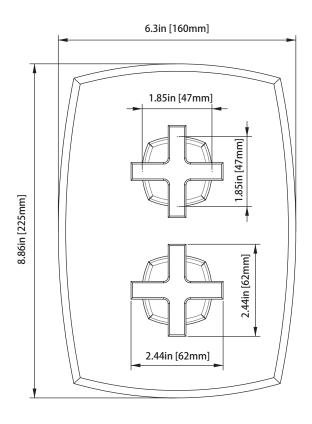


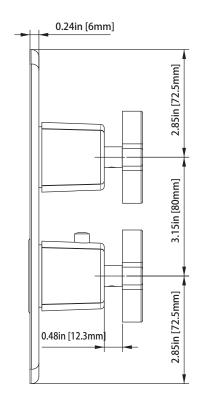
**Legislation Compliance** 



ZeroDrip Technology





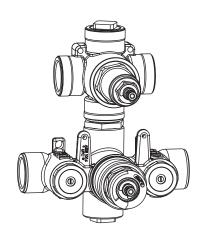




# **Universal Fixtures**

# TVH.4420F | 3/4" Thermostatic Valve With 2-Way Diverter & Integrated Volume Control Page 1 of 2





#### **SPECIFICATIONS:**

MTurn bottom knob to control temperature.


MTurn top knob to control water flow.

MThermostatic Valve Flow Rate - 8.0 GPM @ 60 PSI

MExtension Available - TVH.4101E\*\*

#### **STANDARDS:**

⊠ASME A112.18.1 / CSA B125.1



within this valve.

**CALGreen Compliant** 

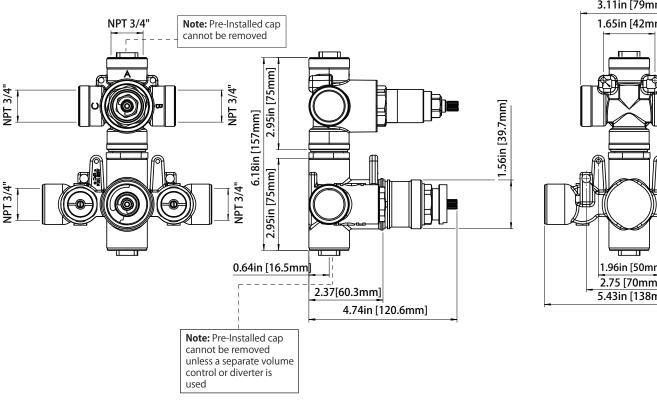


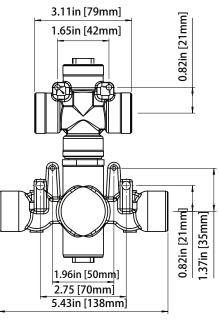
Legislation Compliance



ZeroDrip Technology









# TVH.4420F | 3/4" Thermostatic Valve With 2-Way Diverter & Integrated Volume Control Page 2 of 2



## TWO OUPTUT - CAL-GREEN - NO SHARED PORT OPERATION

Diverter Cartridge # - 15109 (Included)

Total 3 Positions as defined below, with **only** 1 port active at one time.

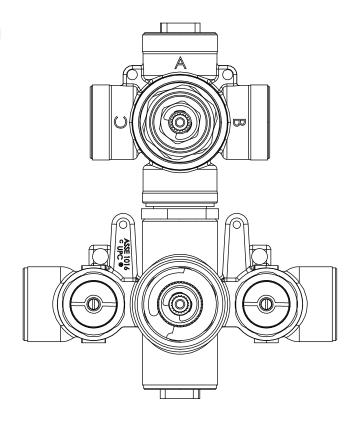
- Position 0 Off No Water Flow
- Position 1 Output B Activated
- Position 2 Output C Activated

## TWO OUPTUT - SHARED PORT OPERATION

Diverter Cartridge # - 15103 (Not Included)

Total 4 Positions as defined below, with 2 ports active at one time.

- Position 0 Off No Water Flow
- Position 1 Output B Activated
- Position 2 Output B+C Activated
- Position 3 Output C Activated







# HS1026H | Solid Brass Hand Shower



## **SPECIFICATIONS:**

Solid Brass Construction

1.8 GPM Flow Rate

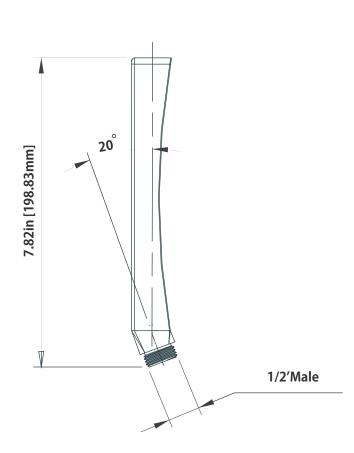
With back flow prevention check valve

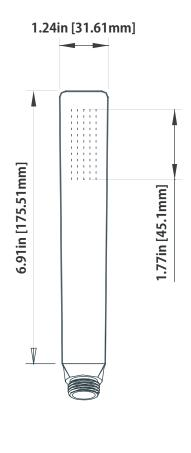
Legislation Compliance



ZeroDrip Technology

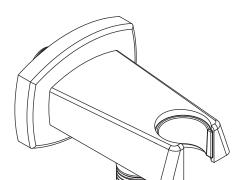








# 240.8006 | Wall Elbow With Holder Combo



## **SPECIFICATIONS:**

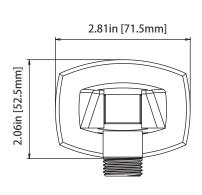
- Solid Brass Construction
- Includes Check Valve with back flow prevention.

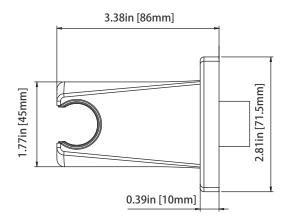
**Legislation Compliance** 

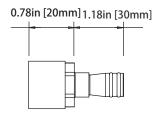


ZeroDrip Technology

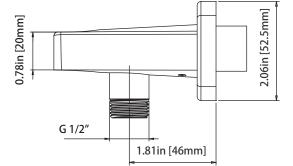








Female NPT 1/2" Connector Part # - FEM.5505





# SP.150EM | Easy Maneuver Hose



## **SPECIFICATIONS:**

Legislation Compliance



ZeroDrip Technology



