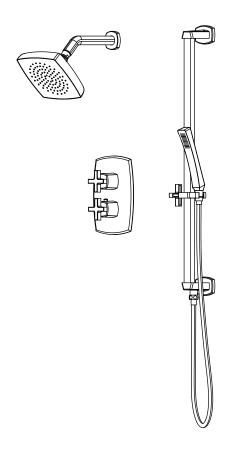


240.7100 | Two Output Shower W/ Rain Head, Hand Held & Slide Bar



COMPONENTS

RHW.7C
240.4000T
TVH.4420F
HS1026H
240.601005A
SP.150EM
7" Head w/ 8" Arm
Shower Trim
Shower Valve
Hand Held
Slide Bar
1.5m Hose

SHOWER VALVE:

- Thermostatic shower valve
- Valve includes service stops
- Turn bottom handle to set temp.
- Top handle controls water diversion
- Includes 15109 non-shared cartridge

SHOWER HEAD:

- Solid brass construction
- 1.8 GPM flow rate

HAND HELD W/ SLIDE BAR & ELBOW:

- Solid Brass construction
- Hand held flow rate = 1.8 GPM
- 1/2" female NPT elbow connection
- With back flow prevention check valve

STANDARDS:

• ASME A112.18.1 / CSA B125.1

See individual component specification sheets on following pages for further details.

Legislation Compliance





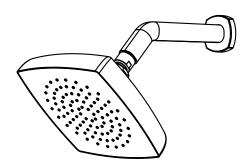
RHW.7C | 7" Brass Shower Head With 8" Wall Mount Shower Arm



- Solid Brass construction
- With Swivel action
- · Shower arm has sliding flange



• ASME A112.18.1 / CSA B125.1




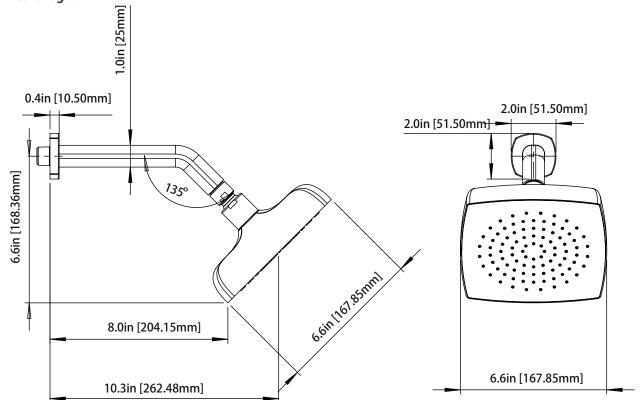
Legislation Compliance



ZeroDrip Technology

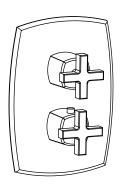








240.4000T | Thermostatic Shower Trim



SPECIFICATIONS:

- Solid Brass Construction
- Valve not included Trim only
- Turn bottom handle to control temperature.
- Turn top handle to control volume.

Belgian Mirror Finish

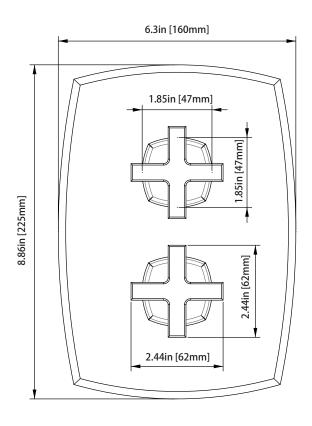


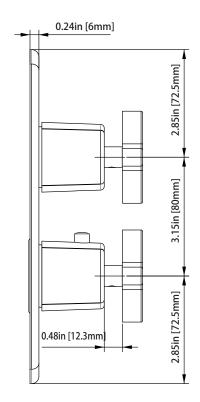
Legislation Compliance



ZeroDrip Technology



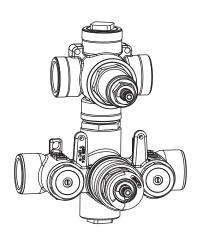






TVH.4420F | 3/4" Thermostatic Valve With 2-Way Diverter & Integrated Volume Control Page 10f 2





SPECIFICATIONS:

- Turn bottom knob to control temperature.
- Turn top knob to control water flow.
- Thermostatic Valve Flow Rate 8.0 GPM @ 60 PSI
- Extension Available TVH.4101E**

STANDARDS:

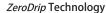
• ASME A112.18.1 / CSA B125.1



A separate volume control is **not** needed to turn water supply off. Volume control functionality is integrated within this valve.

CALGreen Compliant

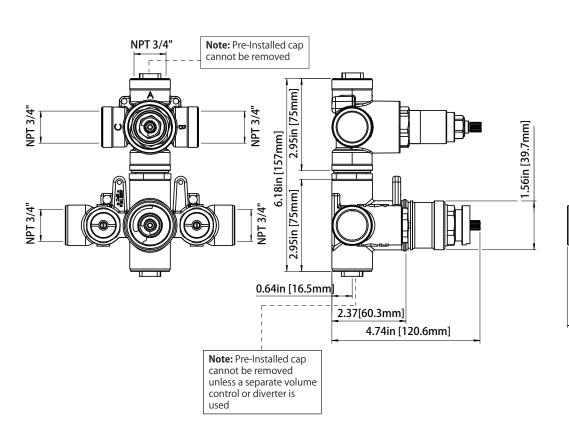


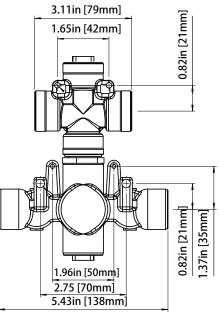














TVH.4420F | 3/4" Thermostatic Valve With 2-Way Diverter & Integrated Volume Control Page 2 of 2



TWO OUPTUT - CAL-GREEN - NO SHARED PORT OPERATION

Diverter Cartridge # - 15109 (Included)

Total 3 Positions as defined below, with **only** 1 port active at one time.

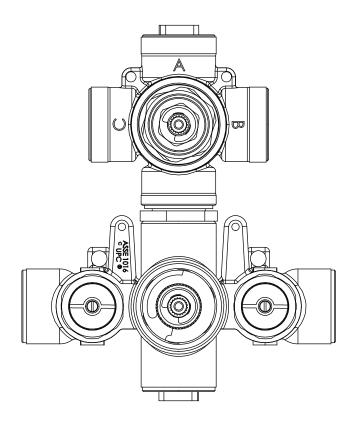
- Position 0 Off No Water Flow
- Position 1 Output B Activated
- Position 2 Output C Activated

TWO OUPTUT - SHARED PORT OPERATION

Diverter Cartridge # - 15103 (Not Included)

Total 4 Positions as defined below, with 2 ports active at one time.

- Position 0 Off No Water Flow
- Position 1 Output B Activated
- Position 2 Output B+C Activated
- Position 3 Output C Activated





HS1026H | Solid Brass Hand Shower



SPECIFICATIONS:

- Solid Brass Construction
- 1.8 GPM Flow Rate
- With back flow prevention check valve

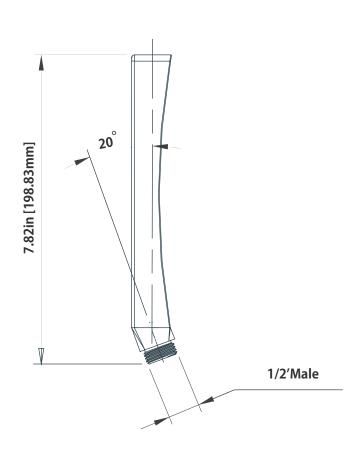
Legislation Compliance



ZeroDrip Technology



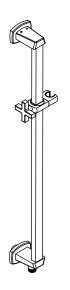
Technical Diagram



1.77in [31.61mm]



240.601005A | Slide Bar With Built In Supply Elbow



SPECIFICATIONS:

- Solid Brass construction
- 1/2" female connection with adjustable slide on installation
- Includes check valve with back-flow prevention

Legislation Compliance



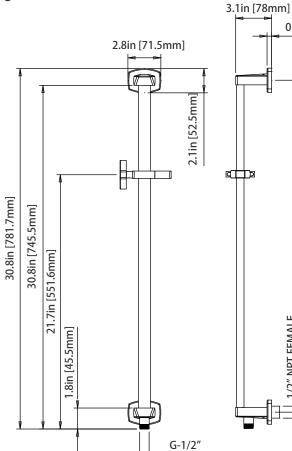
ZeroDrip Technology

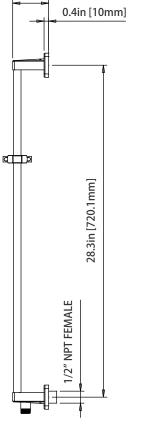


4.2in [106.4mm]

4.4in [110mm]

4.0in [101.1mm]









SP.150EM | Easy Maneuver Hose



SPECIFICATIONS:

- Stainless steel construction
- G-1/2" connection
- 1.5m length

Legislation Compliance



ZeroDrip Technology



