

250.7050 | Two Output Shower W/ Rain Hand & Hand Held





COMPONENTS

HS1012SA
HS1002A
250.4000T
TVH.4420F
HS1004H
Hand Held

• HS8008 - Wall Elbow w/ Holder

• SP.150EM - 1.5m Hose

SHOWER VALVE:

- Thermostatic shower valve
- Valve includes service stops
- Turn bottom handle to set temp.
- Top handle controls water diversion
- Includes 15109 non-shared cartridge

SHOWER HEAD:

- · Solid brass construction
- 1.8 GPM flow rate

HAND HELD:

- Solid Brass construction
- 1.8 GPM flow rate
- 1/2" female NPT connection
- With back flow prevention check valve

STANDARDS:

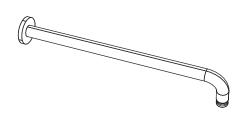
• ASME A112.18.1 / CSA B125.1

See individual component specification sheets on following pages for further details.





HS1012SA | Round Shower Arm - 400mm - 16"



SPECIFICATIONS:

- Solid Brass Shower Arm
- With Sliding Flange

FAST SHIP FINISHES:

Chrome - HS1012SACP / Brushed Nickel - HS1012SABN

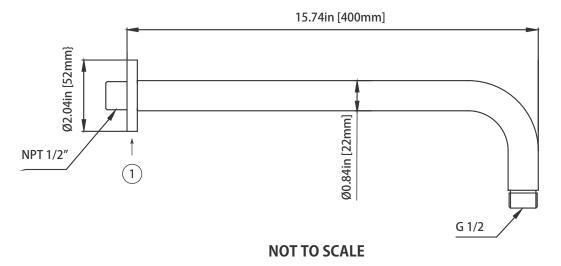
Legislation Compliance



ZeroDrip Technology



Technical Diagram



Part Number Guide:

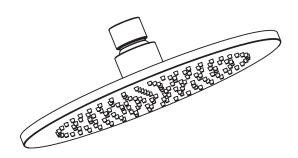
1 Flange - HS1002SA-1253CP - Chrome HS1002SA-1253BN - Brushed Nickel



HS1002A | 8" Brass Shower Head

SPECIFICATIONS:

- Solid Brass Shower Head
- Scrub rubber nozzles to easily clean water sediment
- 1.8 GPM Flow Rate



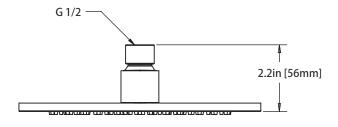
Legislation Compliance

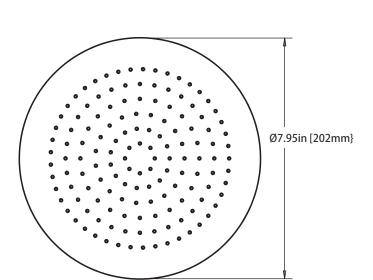


ZeroDrip Technology



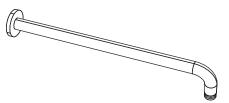
Technical Diagram



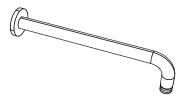


MATCHING SHOWER ARMS:

1) HS1012SA (16" Wall Mount Shower Arm)



2) HS1002SA (12" Wall Mount Shower Arm)




3) 100.12CSA (10" Ceiling Mount Shower Arm)





250.4000T | Thermostatic Shower Trim



SPECIFICATIONS:

- Solid Brass construction
- · Valve not included trim only
- Turn bottom handle to control temperature.
- Turn top handle to divert water & control volume

Belgian Mirror Finish

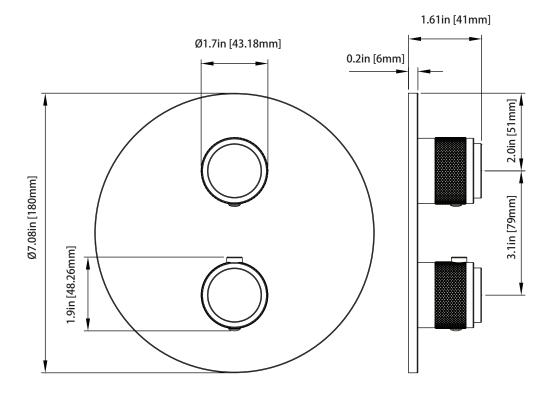


Legislation Compliance



ZeroDrip Technology



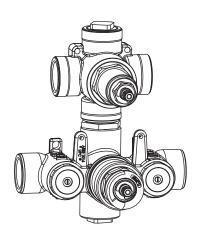




Universal Fixtures

TVH.4420F | 3/4" Thermostatic Valve With 2-Way Diverter & Integrated Volume Control Page 1 of 2





SPECIFICATIONS:

- Turn bottom knob to control temperature.
- Turn top knob to control water flow.
- Thermostatic Valve Flow Rate 8.0 GPM @ 60 PSI
- Extension Available TVH.4101E**

STANDARDS:

• ASME A112.18.1 / CSA B125.1



CALGreen Compliant

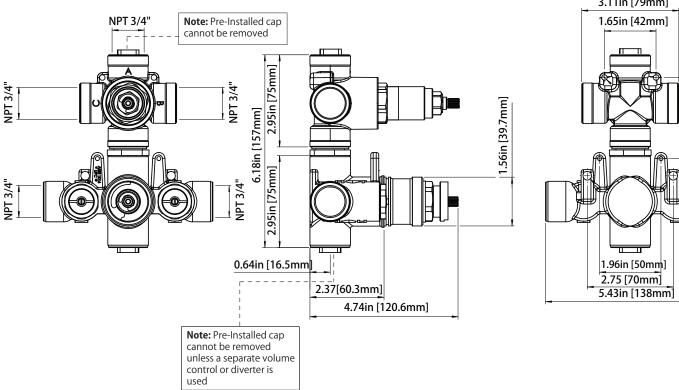


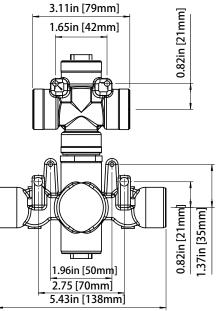
Legislation Compliance



ZeroDrip Technology









TVH.4420F | 3/4" Thermostatic Valve With 2-Way Diverter & Integrated Volume Control Page 2 of 2



TWO OUPTUT - CAL-GREEN - NO SHARED PORT OPERATION

Diverter Cartridge # - 15109 (Included)

Total 3 Positions as defined below, with **only** 1 port active at one time.

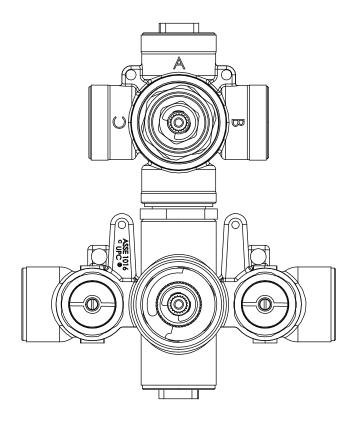
- Position 0 Off No Water Flow
- Position 1 Output B Activated
- Position 2 Output C Activated

TWO OUPTUT - SHARED PORT OPERATION

Diverter Cartridge # - 15103 (Not Included)

Total 4 Positions as defined below, with 2 ports active at one time.

- Position 0 Off No Water Flow
- Position 1 Output B Activated
- Position 2 Output B+C Activated
- Position 3 Output C Activated





HS1004H | Solid Brass Hand Shower



SPECIFICATIONS:

- Solid Brass Construction
- 1.8 GPM Flow Rate
- With back flow prevention check valve

Legislation Compliance

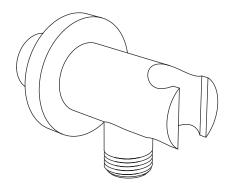


ZeroDrip Technology





HS8008 | Wall Elbow With Holder Combo



SPECIFICATIONS:

- Solid Brass construction
- Includes check valve with back flow prevention.

FAST SHIP FINISHES:

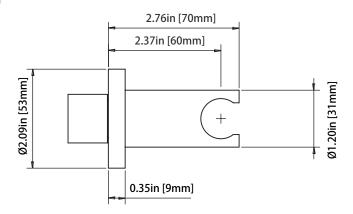
• Chrome - HS8008CP / Brushed Nickel - HS8008BN

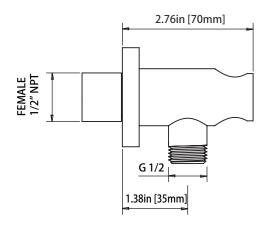
Legislation Compliance

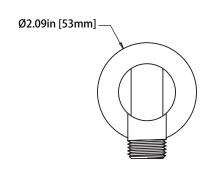


ZeroDrip Technology













SP.150EM | Easy Maneuver Hose



SPECIFICATIONS:

- Stainless steel construction
- G-1/2" connection
- 1.5m length

Legislation Compliance



ZeroDrip Technology



