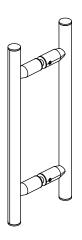


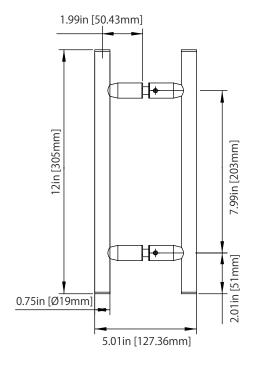
# SDH.1050 | 8" Ladder Frame Handle




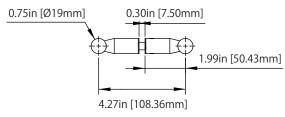
### **SPECIFICATIONS:**

- Solid Brass construction
- Fits 3/8" to 1/2" Thick Glass
- Mounting Centre to Centre: 8"
- Handle Thickness: 19mm

### **Technical Diagram**



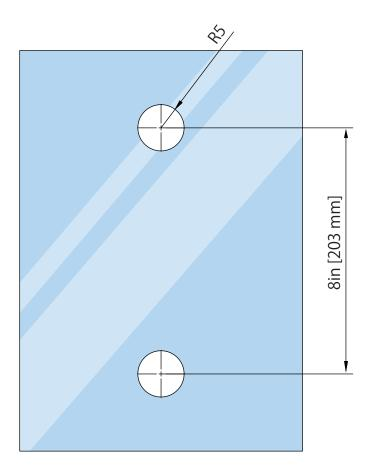






## **GLASS CUTOUT DETAILS**

8" Ladder Frame Handle **Item No:** SDH.1050



 $\label{eq:total condition} Tolerance: \pm 0.1 \\ Glass Thickness: 3/8 in [\sim 10 mm] to 1/2 in [\sim 12 mm]$ 



# Universal Fixtures™

### **CARE & CLEANING GUIDELINES:**

For optimal maintenance of your shower door hardware, adhere to the following guidelines:

- Regularly dry your shower door with a soft towel or cloth to preserve its original finish.
- Avoid using harsh cleaners or chemicals on the hardware, as the components may be coated with a clear lacquer that can incur irreparable damage.
- Prior to cleaning the entire hardware surface, conduct a patch test with your chosen cleaning solution in an inconspicuous area.
- Clean surfaces with a soft, dampened cloth or sponge, and thoroughly rinse with warm water after applying a small amount of gentle cleaning solution.
- Under no circumstances should abrasive products, sponges, or wire scrub brushes be used during the cleaning process.

### **MAINTENANCE:**

- Hinges are supplied pre-greased at the factory to ensure a quiet and trouble-free operation.
- Should any squeaking become noticeable post-installation, it is advisable to apply a few drops of multi-purpose oil to the hinge, specifically at the nylon washer/pivot location. This lubricant will effectively permeate the hinge crevices, reducing friction and removing any accumulated grime or debris.
- Please refrain from using spray lubricants. In the event that the hinge needs to be disassembled for maintenance purposes, a small amount of white lithium grease should be applied to lubricate the interior hinge components.



### FIT REPRESENTATION

